SPEΔR

Spear Alpha ETF

SEMI-ANNUAL REPORT
December 31, 2023
(Unaudited)

Table of Contents

(Unaudited)

Shareholder Expense Example	2
Schedule of Investments	3
Statement of Assets and Liabilities	4
Statement of Operations	5
Statements of Changes in Net Assets	6
Financial Highlights	7
Notes to Financial Statements	8
Supplemental Information	14

Shareholder Expense Example

(Unaudited)

As a shareholder of a fund you incur two types of costs: (1) transaction costs, including brokerage commissions on purchases and sales of fund shares; and (2) ongoing costs, including management fees and other fund expenses. The following example is intended to help you understand your ongoing costs (in dollars and cents) of investing in the Fund and to compare these costs with the ongoing costs of investing in other funds. The examples are based on an investment of \$1,000 invested at the beginning of the period and held throughout the entire period (July 1, 2023 to December 31, 2023).

ACTUAL EXPENSES

The first line under the Fund in the table below provides information about actual account values and actual expenses. You may use the information in this line, together with the amount you invested, to estimate the expenses that you paid over the period. Simply divide your account value by \$1,000 (for example, an \$8,600 account value divided by \$1,000 = 8.6), then multiply the result by the number in the first line for your Fund under the heading entitled "Expenses Paid During Period" to estimate the expenses you paid on your account during this period.

HYPOTHETICAL EXAMPLE FOR COMPARISON PURPOSES

The second line in the table provides information about hypothetical account values and hypothetical expenses based on the Fund's actual expense ratio and an assumed rate of return of 5% per year before expenses, which is not the Fund's actual return. The hypothetical account values and expenses may not be used to estimate the actual ending account balance or expenses you paid for the period. You may use this information to compare the ongoing costs of investing in the Fund and other funds. To do so, compare this 5% hypothetical example with the 5% hypothetical examples that appear in the shareholder reports of the other funds. Please note that the expenses shown in the table are meant to highlight your ongoing costs only and do not reflect any transactional costs, such as brokerage commissions paid on purchases and sales of Fund shares. Therefore, the second line in the table is useful in comparing ongoing Fund costs only and will not help you determine the relative total costs of owning different funds. In addition, if these transactional costs were included, your costs would have been higher.

		Beginning Account Value 7/1/23		Ending ount Value 2/31/23	Annualized Expense Ratios	Expenses Paid During the Period ⁽¹⁾	
Spear Alpha ETF							
Actual	\$	1,000.00	\$	1,220.30	0.75%	\$4.19	
Hypothetical (5% return before expenses)	\$	1,000.00	\$	1,021.37	0.75%	\$3.81	

Expenses are calculated using the Fund's annualized expense ratio, multiplied by the average account value during the period, multiplied by 184/366 (to reflect the six-month period).

Schedule of Investments

December 31, 2023 (Unaudited)

Industry Diversification*				Shares	Value
24.6% Publishing Indu			Professional, Scientific, and		
21.7% Computer & Electro	onic Product M	lanufacturing	Technical Services — 18.1%	1	¢ 205
18.1% Professional, Scientific	& Technical Se	rvices	Palo Alto Networks, Inc. ^(a)	1 8,867	\$ 295 1,764,533
14.1% Administrative & Support S	ervices		Zscaler, Inc. ^(a)	8,500	1,883,260
6.0% Money Market Funds and Other Asse	ets and Liabilit	ies, net	zsearer, me.	0,500	3,648,088
4.9% Management of Companies and Enter	prises		Publishing Industries (Except		
3.9% Support Activities for Mining			Internet) — 24.6%		
3.6% Mining (Except Oil and Gas)			ANSYS, Inc. (a)	1,748	634,314
			Confluent, Inc Class A (a)	30,352	710,237
1.9% Chemical Manufactoring			Crowdstrike Holdings, Inc Class A (a) Datadog, Inc Class A (a)	3,646 4,965	930,897
0.9% Plumbing, Heating and Air-Conditioning C	Contractors		Gitlab, Inc Class A (a)	4,963 7,418	602,652 467,037
0.3% Machinery Manufacturing			HubSpot, Inc. (a)	1,310	760,507
0.0% Electrical Equipment, Appliance & Compo	nent Manufact	uring	Shopify, Inc Class A (a)(c)	11,179	870,844
* Percentages are stated as a percent of net assets.			. •	, -	4,976,488
	Shares	Value	Support Activities for Mining — 3.9%		-
			Rio Tinto PLC - ADR (c)	8	596
COMMON STOCKS — 94.0%			Teck Resources, Ltd Class B (c)	18,740	792,139
Administrative and Support Services — 14.1%					792,735
Cloudflare, Inc Class A (a)	10,990	\$ 915,027	TOTAL COMMON STOCKS		
SentinelOne, Inc Class A (a)	70,889	1,945,195	(Cost \$15,700,125)		19,000,429
		2,860,222	SHORT-TERM INVESTMENTS — 1.4%		
Chemical Manufacturing — 1.9%			MONEY MARKET FUNDS — 1.4%		
Albemarle Corp	2,674	386,340	First American Government Obligations Fund - Class X, 5.28% (d)	284,138	284,138
Computer and Electronic Product			TOTAL SHORT-TERM INVESTMENTS		
Manufacturing — 21.7%	11 000	1 700 777	(Cost \$284,138)		284,138
Advanced Micro Devices, Inc. (a)	11,999	1,768,773			
Marvell Technology, Inc	16,098 3,324	970,870 1,646,111	TOTAL INVESTMENTS — 95.4%		
NVIDIA COIP.	3,324	4,385,754	(Cost \$15,984,263)		19,284,567
Electrical Equipment, Appliance, and			Liabilities — 4.6%		924,087
Component Manufacturing — 0.0% ^(b) Rockwell Automation, Inc	5	1,552	TOTAL NET ASSETS — 100.0%		\$ 20,208,654
Rockwell Automation, Inc.	3	1,332			
Machinery Manufacturing — 0.3%			Percentages are stated as a percent of net as	cats	
Parker-Hannifin Corp	115	52,981	,	ಎ೮೭೩.	
			ADR American Depositary Receipt		
Management of Companies			PLC Public Limited Company		
and Enterprises — 4.9%	42.057	000 507	(a) Non-income producing security.		
Rivian Automotive, Inc Class A (a)	42,053	986,563	(b) Represents less than 0.05% of net assets.		
Mining (except Oil and Gas) — 3.6%			^(c) Foreign issued security.		
Freeport-McMoRan, Inc.	17,211	732,672	(d) The rate shown represents the seven-day 2023.	y yield as	of December 3
Plumbing, Heating, and Air-					
Conditioning Contractors — 0.9%	2.000	177 07 4			
nVent Electric PLC (c)	2,996	177,034			

Statement of Assets and Liabilities

December 31, 2023 (Unaudited)

Assets	
Investments, at value (cost \$15,984,263)	\$ 19,284,567
Cash	898,876
Receivable for fund shares sold	561,350
Dividends and Interest receivable	330
Total assets	20,745,123
Liabilities	
Payable to Adviser	9,910
Payable for investment securities purchased	526,559
Total liabilities	536,469
Net Assets	\$20,208,654
Net Assets Consists of:	
Paid-in capital	\$ 18,409,202
Total accumulated earnings	1,799,452
Net Assets	\$20,208,654
Shares of beneficial interest outstanding (unlimited number of shares authorized, no par value)	900,000
Net Asset Value, redemption price and offering price per share	\$ 22.45

Statement of Operations

For the Six Months Ended December 31, 2023 (Unaudited)

Investment Income	
Dividend income (net withholding tax of \$215)	\$ 4,641
Interest income	3,682
Total investment income	8,323
Expenses	
Investment advisory fees	42,756
Total expenses	42,756
Net investment loss	(34,433)
Realized and Unrealized Gain (Loss) on Investments	
Net realized loss on investments	33,423
Net change in unrealized appreciation on investments	2,432,873
Net realized and unrealized gain on investments	2,466,296
Net increase in net assets from operations	\$ 2,431,863

Statements of Changes in Net Assets

	Six Months Ended December 31, 2023 (Unaudited)	Year Ended June 30, 2023
From Operations		
Net investment loss	\$ (34,433)	\$ (11,326)
Net realized gain (loss) on investments	33,423	(515,094)
Net change in unrealized appreciation on investments	2,432,873	1,707,965
Net increase in net assets resulting from operations	2,431,863	1,181,545
From Capital Share Transactions		
Proceeds from shares sold	10,869,868	5,998,960
Cost of shares redeemed	(1,833,425)	(1,558,475)
Net increase in net assets resulting from capital share transactions	9,036,443	4,440,485
Total Increase in Net Assets	11,468,306	5,622,030
Net Assets		
Beginning of period	8,740,348	3,118,318
End of period	\$20,208,654	\$ 8,740,348
Changes in Shares Outstanding		
Shares outstanding, beginning of period	475,000	225,000
Shares sold	525,000	350,000
Shares redeemed	(100,000)	(100,000)
Shares outstanding, end of period	900,000	475,000

Financial Highlights

For a Share Outstanding Throughout each Period

	Six Months Ended December 31, 2023 (Unaudited)		Year Ended June 30, 2023		Pe	eriod Ended June 30, 2022 ⁽¹⁾
Net Asset Value, Beginning of Period	\$	18.40	\$	13.86	\$	20.00
Income (Loss) from Investment Operations:						
Net investment loss (2)		(0.06)		(0.05)		(0.10)
Net realized and unrealized gain (loss) on investments		4.11		4.59		(5.99)
Total from investment operations		4.05	_	4.54		(6.09)
Less Distributions:						
From net realized gains		_		_		(0.05)
Total distributions						(0.05)
Net Asset Value, End of Period	\$	22.45	\$	18.40	\$	13.86
Total Return, at NAV (3)(5)		22.03%		32.76%		(30.53)%
Total Return, at Market (4)(5)		22.48%		32.62%		(30.58)%
Supplemental Data and Ratios:						
Net assets, end of period (000's)	\$	20,209	\$	8,740	\$	3,118
Ratio of expenses to average net assets ⁽⁶⁾		0.75%		0.75%		0.75%
Ratio of net investment loss to average net assets ⁽⁶⁾		(0.60)%		(0.34)%		(0.56)%
Portfolio turnover rate ⁽⁵⁾⁽⁷⁾		71%		209%		262%

¹ The Fund commenced investment operations on August 3, 2021.

- ⁵ Not annualized for periods less than one year.
- ⁶ Annualized for periods less than one year.
- ⁷ Excludes in-kind transactions associated with creations and redemptions of the Fund.

Per share net investment loss was calculated using average shares outstanding.

Net asset value total return is calculated assuming an initial investment made at the net asset value at the beginning of the period, reinvestment of all dividends and distributions at net asset value during the period, if any, and redemption on the last day of the period at net asset value. This percentage is not an indication of the performance of a shareholder's investment in the Fund based on market value due to the differences between the market price of the shares and the net asset value per share of the Fund.

Market value total return is calculated assuming an initial investment made at market value at the beginning of the period, reinvestment of all dividends and distributions at market value during the period, if any, and redemption on the last day of the period at market value. Market value is determined by the composite closing price. Composite closing security price is defined as the last reported sale price on the Nasdaq Stock Market. The composite closing price is the last reported sale, regardless of volume, and not an average price, and may have occurred on a date prior to the close of the reporting period. Market value may be greater or less than net asset value, depending on the Fund's closing price on the Nasdaq Stock Market.

Notes to Financial Statements

December 31, 2023 (Unaudited)

1. ORGANIZATION

Spear Alpha ETF (the "Fund") is a non-diversified series of Listed Funds Trust (the "Trust"), formerly Active Weighting Funds ETF Trust. The Trust was organized as a Delaware statutory trust on August 26, 2016, under a Declaration of Trust amended on December 21, 2018 and is registered with the U.S. Securities and Exchange Commission (the "SEC") as an open-end management investment company under the Investment Company Act of 1940, as amended (the "1940 Act").

The Fund is an actively-managed exchange-traded fund ("ETF") that seeks long-term capital growth by investing in securities poised to benefit from breakthrough innovation in industrial technology.

2. SIGNIFICANT ACCOUNTING POLICIES

The Fund is an investment company and accordingly follows the investment company accounting and reporting guidance of the Financial Accounting Standards Board ("FASB") Accounting Standards Codification ("ASC") Topic 946, Financial Services — Investment Companies. The Fund prepares its financial statements in accordance with accounting principles generally accepted in the United States of America ("U.S. GAAP") and follows the significant accounting policies described below.

Use of Estimates

The preparation of the financial statements in conformity with U.S. GAAP requires management to make estimates and assumptions that affect the reported amounts of assets and liabilities and disclosures of contingent assets and liabilities at the date of the financial statements and the reported amounts of increases and decreases in net assets from operations during the reporting period. Actual results could differ from these estimates.

Share Transactions

The net asset value ("NAV") per share of the Fund will be equal to the Fund's total assets minus the Fund's total liabilities divided by the total number of shares outstanding. The NAV that is published will be rounded to the nearest cent. The NAV is determined as of the close of trading (generally, 4:00 p.m. Eastern Time) on each day the New York Stock Exchange ("NYSE") is open for trading.

Fair Value Measurement

In calculating the NAV, the Fund's exchange-traded equity securities will be valued at fair value, which will generally be determined using the last reported official closing or last trading price on the exchange or market on which the security is primarily traded at the time of valuation. Such valuations are typically categorized as Level 1 in the fair value hierarchy described below.

Securities listed on the NASDAQ Stock Market, Inc. are generally valued at the NASDAQ official closing price.

If market quotations are not readily available, or if it is determined that a quotation of a security does not represent fair value, then the security is valued at fair value as determined in good faith by Spear Advisors, LLC ("Spear Advisors" or the "Adviser"), the Fund's Investment Adviser, using procedures adopted by the Board of Trustees of the Trust (the "Board"). The circumstances in which a security may be fair valued include, among others: the occurrence of events that are significant to a particular issuer, such as mergers, restructurings or defaults; the occurrence of events that are significant to an entire market, such as natural disasters in a particular region or government actions; trading restrictions on securities; thinly traded securities; and market events such as trading halts and early market closings. Due to the inherent uncertainty of valuations, fair values may differ significantly from the values that would have been used had an active market existed. Fair valuation could result in a different NAV than a NAV determined by using market quotations. Such valuations are typically categorized as Level 2 or Level 3 in the fair value hierarchy described below.

Money market funds are valued at NAV. If NAV is not readily available the securities will be valued at fair value.

Notes to Financial Statements

December 31, 2023 (Unaudited) (Continued)

FASB ASC Topic 820, Fair Value Measurements and Disclosures ("ASC 820") defines fair value, establishes a framework for measuring fair value in accordance with U.S. GAAP, and requires disclosure about fair value measurements. It also provides guidance on determining when there has been a significant decrease in the volume and level of activity for an asset or liability, when a transaction is not orderly, and how that information must be incorporated into fair value measurements. Under ASC 820, various inputs are used in determining the value of the Fund's investments. These inputs are summarized in the following hierarchy:

- Level 1 Unadjusted quoted prices in active markets for identical assets or liabilities that the Fund has the ability to access.
- Level 2 Observable inputs other than quoted prices included in Level 1 that are observable for the asset or liability, either directly or indirectly. These inputs may include quoted prices for the identical instrument on an inactive market, prices for similar securities, interest rates, prepayment speeds, credit risk, yield curves, default rates and similar data.
- Level 3 Unobservable inputs for the asset or liability, to the extent relevant observable inputs are not available; representing the Fund's own assumptions about the assumptions a market participant would use in valuing the asset or liability, and would be based on the best information available.

The fair value hierarchy gives the highest priority to quoted prices (unadjusted) in active markets for identical assets or liabilities (Level 1) and the lowest priority to unobservable inputs (Level 3).

The availability of observable inputs can vary from security to security and is affected by a wide variety of factors, including, for example, the type of security, whether the security is new and not yet established in the marketplace, the liquidity of markets, and other characteristics particular to the security. To the extent that valuation is based on models or inputs that are less observable or unobservable in the market, the determination of fair value requires more judgment. Accordingly, the degree of judgment exercised in determining fair value is greatest for instruments categorized in Level 3.

All other securities and investments for which market values are not readily available, including restricted securities, and those securities for which it is inappropriate to determine prices in accordance with the aforementioned procedures, are valued at fair value as determined in good faith under procedures adopted by the Board, although the actual calculations may be done by others. Factors considered in making this determination may include, but are not limited to, information obtained by contacting the issuer, analysts, or the appropriate stock exchange (for exchange-traded securities), analysis of the issuer's financial statements or other available documents and, if necessary, available information concerning other securities in similar circumstances.

The inputs or methodology used for valuing securities are not necessarily an indication of the risk associated with investing in those securities. The hierarchy classification of inputs used to value the Fund's investments at December 31, 2023, are as follows:

	Level 1		Level 2		Level 3		Total	
Investments - Assets:								
Common Stocks*	\$	19,000,429	\$	_	\$	_	\$	19,000,429
Money Market Funds		284,138		_		_		284,138
Total Investments - Assets	\$	19,284,567	\$	_	\$	_	\$	19,284,567

^{*} See the Schedule of Investments for industry classifications.

Security Transactions

Investment transactions are recorded as of the date that the securities are purchased or sold (trade date). Realized gains and losses from the sale or disposition of securities are calculated based on the specific identification basis.

Notes to Financial Statements

December 31, 2023 (Unaudited) (Continued)

Investment Income

Dividend income is recognized on the ex-dividend date. Interest income is accrued daily. Withholding taxes on foreign dividends have been provided for in accordance with the Fund's understanding of the applicable tax rules and regulations. An amortized cost method of valuation may be used with respect to debt obligations with sixty days or less remaining to maturity, unless the Adviser determines in good faith that such method does not represent fair value.

Tax Information, Dividends and Distributions to Shareholders and Uncertain Tax Positions

The Fund is treated as a separate entity for Federal income tax purposes. The Fund intends to qualify as a regulated investment company ("RIC") under Subchapter M of the Internal Revenue Code of 1986, as amended (the "Internal Revenue Code"). To qualify and remain eligible for the special tax treatment accorded to RICs, the Fund must meet certain annual income and quarterly asset diversification requirements and must distribute annually at least 90% of the sum of (i) its investment company taxable income (which includes dividends, interest and net short-term capital gains) and (ii) certain net tax-exempt income, if any. If so qualified, the Fund will not be subject to Federal income tax.

Distributions to shareholders are recorded on the ex-dividend date. The Fund generally pays out dividends from net investment income, if any, at least annually, and distributes its net capital gains, if any, to shareholders at least annually. The Fund may also pay a special distribution at the end of the calendar year to comply with Federal tax requirements. The amount of dividends and distributions from net investment income and net realized capital gains are determined in accordance with Federal income tax regulations which may differ from U.S. GAAP. These "book/tax" differences are either considered temporary or permanent in nature. To the extent these differences are permanent in nature, such amounts are reclassified within the components of net assets based on their Federal tax basis treatment; temporary differences do not require reclassification. Dividends and distributions which exceed earnings and profit for tax purposes are reported as a tax return of capital.

Management evaluates the Fund's tax positions to determine if the tax positions taken meet the minimum recognition threshold in connection with accounting for uncertainties in income tax positions taken or expected to be taken for the purposes of measuring and recognizing tax liabilities in the financial statements. Recognition of tax benefits of an uncertain tax position is required only when the position is "more likely than not" to be sustained assuming examination by taxing authorities. Interest and penalties related to income taxes would be recorded as income tax expense. The Fund's Federal income tax returns are subject to examination by the Internal Revenue Service (the "IRS") for a period of three fiscal years after they are filed. State and local tax returns may be subject to examination for an additional fiscal year depending on the jurisdiction. As of June 30, 2023, the Fund's most recent fiscal year end, the Fund had no material uncertain tax positions and did not have a liability for any unrecognized tax benefits. As of June 30, 2023, the Fund's fiscal year end, the Fund had no examination in progress and management is not aware of any tax positions for which it is reasonably possible that the amounts of unrecognized tax benefits will significantly change in the next twelve months.

The Fund recognized no interest or penalties related to uncertain tax benefits in the 2023 fiscal year. At December 31, 2023, the Fund's fiscal year end, the tax periods since commencement of operations remained open to examination in the Fund's major tax jurisdiction.

Indemnification

In the normal course of business, the Fund expects to enter into contracts that contain a variety of representations and warranties and which provide general indemnifications. The Fund's maximum exposure under these anticipated arrangements is unknown, as this would involve future claims that may be made against the Fund that have not yet occurred. However, based on experience, the Fund expects the risk of loss to be remote.

Notes to Financial Statements

December 31, 2023 (Unaudited) (Continued)

3. INVESTMENT ADVISORY AND OTHER AGREEMENTS

Investment Advisory Agreement

The Trust has entered into an Investment Advisory Agreement (the "Advisory Agreement") with the Adviser. Under the Advisory Agreement, the Adviser provides a continuous investment program for the Fund's assets in accordance with its investment objectives, policies and limitations, and oversees the day-to-day operations of the Fund subject to the supervision of the Board, including the Trustees who are not "interested persons" of the Trust as defined in the 1940 Act.

Pursuant to the Advisory Agreement between the Trust, on behalf of the Fund, and Spear Advisors, the Fund pays a unified management fee to the Adviser, which is calculated daily and paid monthly, at an annual rate of 0.75% of the Fund's average daily net assets. Spear Advisors has agreed to pay all expenses of the Fund except the fee paid to Spear Advisors under the Advisory Agreement, interest charges on any borrowings, dividends and other expenses on securities sold short, taxes, brokerage commissions and other expenses incurred in placing orders for the purchase and sale of securities and other investment instruments, acquired fund fees and expenses, accrued deferred tax liability, extraordinary expenses, and distribution (12b-1) fees and expenses (if any).

Distribution Agreement and 12b-1 Plan

Foreside Fund Services, LLC, a wholly owned subsidiary of Foreside Financial Group, LLC (dba ACA Group) (the "Distributor") serves as the Fund's distributor pursuant to a Distribution Services Agreement. The Distributor receives compensation for the statutory underwriting services it provides to the Fund. The Distributor enters into agreements with certain broker-dealers and others that will allow those parties to be "Authorized Participants" and to subscribe for and redeem shares of the Fund. The Distributor will not distribute shares in less than whole Creation Units and does not maintain a secondary market in shares.

The Board has adopted a Distribution and Service Plan pursuant to Rule 12b-1 under the 1940 Act ("Rule 12b-1 Plan"). In accordance with the Rule 12b-1 Plan, the Fund is authorized to pay an amount up to 0.25% of the Fund's average daily net assets each year for certain distribution-related activities. As authorized by the Board, no Rule 12b-1 fees are currently paid by the Fund and there are no plans to impose these fees. However, in the event Rule 12b-1 fees are charged in the future, they will be paid out of the Fund's assets. The Adviser and its affiliates may, out of their own resources, pay amounts to third parties for distribution or marketing services on behalf of the Fund.

Administrator, Custodian and Transfer Agent

U.S. Bancorp Fund Services, LLC, doing business as U.S. Bank Global Fund Services ("Fund Services" or "Administrator") serves as administrator, transfer agent and fund accountant of the Fund pursuant to a Fund Servicing Agreement. U.S. Bank N.A. (the "Custodian"), an affiliate of Fund Services, serves as the Fund's custodian pursuant to a Custody Agreement. Under the terms of these agreements, the Adviser pays the Fund's administrative, custody and transfer agency fees.

A Trustee and all officers of the Trust are affiliated with the Administrator and the Custodian.

4. CREATION AND REDEMPTION TRANSACTIONS

Shares of the Fund are listed and traded on the Nasdaq Stock Market, LLC. The Fund issues and redeems shares on a continuous basis at NAV only in large blocks of shares called "Creation Units." Creation Units are to be issued and redeemed principally in kind for a basket of securities and a balancing cash amount. Shares generally will trade in the secondary market in amounts less than a Creation Unit at market prices that change throughout the day. Market prices for the shares may be different from their NAV. The NAV is determined as of the close of trading (generally, 4:00 p.m. Eastern Time) on each day the NYSE is open for trading. The NAV of the shares of the Fund will be equal to the Fund's total assets minus the Fund's total liabilities divided by the total number of shares outstanding. The NAV that is published will be rounded to the nearest cent; however, for purposes of determining the price of Creation Units, the NAV will be calculated to four decimal places.

Notes to Financial Statements

December 31, 2023 (Unaudited) (Continued)

Creation Unit Transaction Fee

Authorized Participants may be required to pay to the Custodian a fixed transaction fee (the "Creation Unit Transaction Fee") in connection with the issuance or redemption of Creation Units. The standard Creation Unit Transaction Fee will be the same regardless of the number of Creation Units purchased by an investor on the applicable business day. The Creation Unit Transaction Fee charged by the Fund for each creation order is \$300.

An additional variable fee of up to a maximum of 2% of the value of the Creation Units subject to the transaction may be imposed for (1) creations effected outside the Clearing Process and (2) creations made in an all cash amount (to offset the Trust's brokerage and other transaction costs associated with using cash to purchase the requisite Deposit Securities). Investors are responsible for the costs of transferring the securities constituting the Deposit Securities to the account of the Trust. The Fund may determine to not charge a variable fee on certain orders when the Adviser has determined that doing so is in the best interests of Fund shareholders. Variable fees, if any, received by the Fund are displayed in the Capital Share Transactions section on the Statement of Changes in Net Assets.

Only "Authorized Participants" may purchase or redeem shares directly from the Fund. An Authorized Participant is either (i) a broker-dealer or other participant in the clearing process through the Continuous Net Settlement System of National Securities Clearing Corporation or (ii) a DTC participant and, in each case, must have executed a Participant Agreement with the Distributor. Most retail investors will not qualify as Authorized Participants or have the resources to buy and sell whole Creation Units. Therefore, they will be unable to purchase or redeem the shares directly from the Fund. Rather, most retail investors will purchase shares in the secondary market with the assistance of a broker and will be subject to customary brokerage commissions or fees. Securities received or delivered in connection with in-kind creates and redeems are valued as of the close of business on the effective date of the creation or redemption.

A Creation Unit will generally not be issued until the transfer of good title of the deposit securities to the Fund and the payment of any cash amounts have been completed. To the extent contemplated by the applicable participant agreement, Creation Units of the Fund will be issued to such authorized participant notwithstanding the fact that the Fund's deposits have not been received in part or in whole, in reliance on the undertaking of the authorized participant to deliver the missing deposit securities as soon as possible. If the Fund or its agents do not receive all of the deposit securities, or the required cash amounts, by such time, then the order may be deemed rejected and the authorized participant shall be liable to the Fund for losses, if any.

5. FEDERAL INCOME TAX

The tax character of distributions paid was as follows

	 Ordinary Income		g-Term al Gain
Six months ended December 31, 2023	\$ _	\$	_
Year ended June 30, 2023	_		_

At June 30, 2023, the Fund's fiscal year end, the components of distributable earnings (accumulated losses) and cost of investments on a tax basis, including the adjustments for financial reporting purposes as of the most recently completed Federal income tax reporting year, were as follows:

Federal Tax Cost of Investments	\$ 8,278,379
Gross Tax Unrealized Appreciation	\$ 1,084,763
Gross Tax Unrealized Depreciation	(448,539)
Net Tax Unrealized Appreciation (Depreciation)	636,224
Other Accumulated Gain (Loss)	(1,268,636)
Distributable Earnings/(Accumulated Losses)	\$ (632,412)

The difference between book-basis and tax-basis unrealized appreciation is attributable primarily to the tax deferral of losses on wash sales.

Notes to Financial Statements

December 31, 2023 (Unaudited) (Continued)

Under current tax law, net capital losses realized after October 31 and net ordinary losses incurred after December 31 may be deferred and treated as occurring on the first day of the following fiscal year. The Fund's carryforward losses and post-October losses are determined only at the end of each fiscal year. At June 30, 2023, the Fund's fiscal year end, the Fund deferred \$1,106,852 in short-term capital losses, \$154,877 in long-term capital losses and \$6,907 in ordinary late year losses.

6. INVESTMENT TRANSACTIONS

During the six months ended December 31, 2023, the Fund realized net capital gains resulting from in-kind redemptions, in which shareholders exchanged Fund shares for securities held by the Fund rather than for cash. Because such gains are not taxable to the Fund, and are not distributed to shareholders, they have been reclassified from total distributable earnings (accumulated losses) to paid in-capital. The amount of realized gains and losses from in-kind redemptions included in realized gain/(loss) on investments in the Statement of Operations is as follows:

	Real	ized Gains	Reali	zed Losses
Spear Alpha ETF	\$	482,016	\$	(10,195)

Purchases and sales of investments (excluding short-term investments), creations in-kind and redemptions in-kind for the six months ended December 31, 2023, were as follows:

	 Purchases	Sales		Creations In-Kind		Redemptions In-Kind	
Spear Alpha ETF	\$ 8.188.433	\$	8.622.978	\$	10.813.092	\$	1,829,255

7. PRINCIPAL RISKS

As with all ETFs, shareholders of the Fund are subject to the risk that their investment could lose money. The Fund is subject to the principal risks, any of which may adversely affect the Fund's NAV, trading price, yield, total return and ability to meet its investment objective.

A complete description of principal risks is included in the prospectus under the heading "Principal Investment Risks".

8. OTHER REGULATORY MATTERS

In October 2022, the Securities and Exchange Commission (the "SEC") adopted a final rule relating to Tailored Shareholder Reports for Mutual Funds and Exchange-Traded Funds; Fee Information in Investment Company Advertisements. The rule and form amendments will, among other things, require the Funds to transmit concise and visually engaging shareholder reports that highlight key information. The amendments will require that funds tag information in a structured data format and that certain more in-depth information be made available online and available for delivery free of charge to investors on request. The amendments became effective January 24, 2023. There is an 18-month transition period after the effective date of the amendment.

9. SUBSEQUENT EVENTS

Management has evaluated the Fund's related events and transactions that occurred subsequent to December 31, 2023, through the date of issuance of the Funds' financial statements. Management has determined that there were no subsequent events requiring recognition or disclosure in the financial statements.

Supplemental Information

(Unaudited)

Investors should consider the investment objective and policies, risk considerations, charges and ongoing expenses of an investment carefully before investing. The prospectus contains this and other information relevant to an investment in the Fund. Please read the prospectus carefully before investing. A copy of the prospectus for the Fund may be obtained without charge by writing to the Fund, c/o U.S. Bank Global Fund Services, P.O. Box 701, Milwaukee, Wisconsin 53201-0701, by calling 1-800-617-0004, or by visiting the Fund's website at www.spear.invest.com.

QUARTERLY PORTFOLIO HOLDING INFORMATION


The Fund files its complete schedule of portfolio holdings for its first and third fiscal quarters with the Securities and Exchange Commission ("SEC") on Part F of Form N-PORT. The Fund's Part F of Form N-PORT is available without charge, upon request, by calling 1-800-617-0004. Furthermore, you may obtain the Part F of Form N-PORT on the SEC's website at www.sec.gov.


PROXY VOTING INFORMATION


The Fund is required to file a Form N-PX, with the Fund's complete proxy voting record for the 12 months ended June 30, no later than August 31 of each year. Information regarding how the Fund voted proxies relating to portfolio securities during the most recent 12-month period ended June 30 is available without charge, upon request, by calling 1-800-617-0004 and on the SEC's website at www.sec.gov.

FREQUENCY DISTRIBUTION OF PREMIUMS AND DISCOUNTS

Information regarding how often shares of the Fund trade on an exchange at a price above (*i.e.*, at a premium) or below (*i.e.*, at a discount) the NAV of the Fund is available without charge, on the Fund's website at www.spear.invest.com.







Investment Adviser:

Spear Advisors LLC 64 Three Mile Harbor HC Rd. East Hampton, NY 11937

Legal Counsel:

Morgan, Lewis & Bockius LLP 1111 Pennsylvania Avenue, N.W. Washington, D.C. 20004

Independent Registered Public Accounting Firm:

Cohen & Company, Ltd. 1350 Euclid Avenue, Suite 800 Cleveland, OH 44115

Distributor:

Foreside Fund Services, LLC Three Canal Plaza, Suite 100 Portland, ME 04101

Administrator, Fund Accountant & Transfer Agent:

U.S. Bancorp Fund Services, LLC d/b/a U.S. Bank Global Fund Services 615 E. Michigan St. Milwaukee, WI 53202

Custodian:

U.S. Bank N.A. 1555 North RiverCenter Drive, Suite 302 Milwaukee, WI 53212

This information must be preceded or accompanied by a current prospectus for the Fund.